
Hello, pupils! Glad to see you! Let's start our lesson! Watch the cartoon, please!

- -What is this cartoon about?
- -This cartoon is about...

- -What is the theme of our lesson?
- -The theme of our lesson is ...



Women's Day Party.

Today we are going to:

- -check your homework;
- -listen to mum and complete the shopping list;
- -read FOOD RAP and complete it;
- -revise grammar and make the dialogues;
- -lay the party table.

TONGUE TWISTER.



Peter Piper picked a peck
of pickled peppers.
A peck of pickled peppers
Peter Piper picked.
If Peter Piper picked a peck
of pickled peppers,
Where's the peck of pickled peppers
Peter Piper picked?

Read and complete the lists.



Check your partner:

Fruit and Vegetables	Containers	Drinks	Other food
Grapes	Can	Lemonade	Pizza
Green pepper	Jar	Milk	Rice
Mango	Packet	Orange juice	Pasta
Onion	Carton	Cola	Burger

Listen to mum and complete the shopping list.



Check yourself:

Shopping list

Green peppers


Carrots

Chicken

Olive oil

FOOD RAP

- 1.
- 2.
- 3.
- 4
- 5.
- 6.
- 7.



A dancing minute



Talk with your partner.





The Women's Day Party.

- Choose the food you need for the Women's Day Party.
- 2. Glue the proper pictures on a special sheet of paper.
- 3. Write the menu for the Women's Day Party.



Today we

- Today we :
- Checked out homework;
- Read and write the Rap song;
- Listened and spoke about shopping and food;
- Laid the table and wrote the menu.

- Did you like the lesson?
 What activity did you like most of all?
- Reading
- Listening
- Speaking
- Dancing
- Laying the table
- Writing the menu

•

My Results

- I was good at
- Speaking
- Reading
- Listening
- Writing
- Laying the table

I worked




Well



Very well



The lesson is over. Thank you for your work. Goodbye!



"Women's Day party." Form 4.

Teacher: Izmaylova L.A.
School 583
St.Petersburg